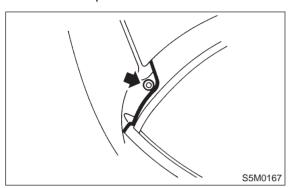
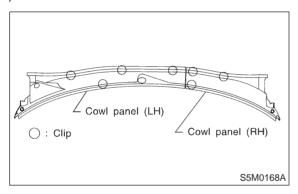
## 10. Cowl PanelA: REMOVAL AND INSTALLATION

1) Remove cowl panel side.



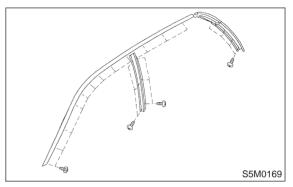
- 2) Open front hood.
- 3) Remove wiper arms.
- 4) Lift cowl panel (RH) and then lift cowl panel (LH).



5) Installation is in the reverse order of removal.

## 11. Molding and Retainer A: REMOVAL AND INSTALLATION

- 1) Remove weatherstrip.
- 2) Remove tapping screws.



3) Installation is in the reverse order of removal.